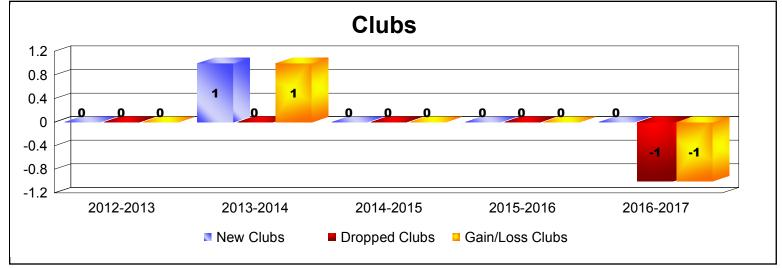
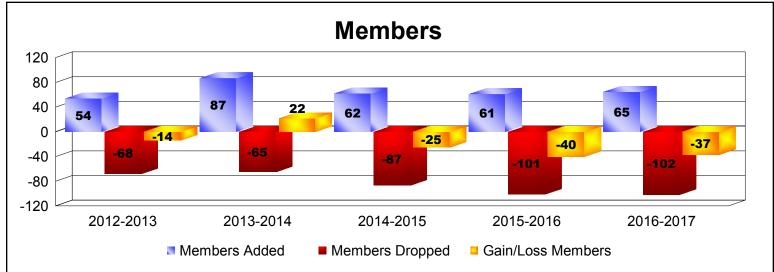
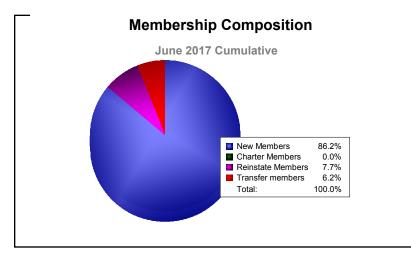
District 43 T

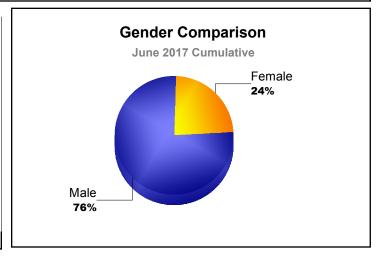
As of June 2017 Cumulative

Year	New Clubs	Dropped Clubs	Gain/ Loss Clubs	New Members	Charter Members	Reinstate Members	Transfer Members	Total Member Added	Total Members Dropped	Gain/ Loss Members
2012-2013	0	0	0	53	0	1	0	54	-68	-14
2013-2014	1	0	1	64	20	2	1	87	-65	22
2014-2015	0	0	0	60	0	2	0	62	-87	-25
2015-2016	0	0	0	53	0	3	5	61	-101	-40
2016-2017	0	-1	-1	56	0	5	4	65	-102	-37
Average	0	0	0	57	4	3	2	66	-85	-19









MBR0065 Page 1 of 1 7/21/2017 12:53:00PM